Exemplar: A Source Code Search Engine For Finding Highly Relevant Applications

Collin McMillan, Member, IEEE, Mark Grechanik, Member, IEEE, Denys Poshyvanyk, Member, IEEE, Chen Fu, Member, IEEE, Qing Xie, Member, IEEE

Abstract—A fundamental problem of finding software applications that are highly relevant to development tasks is the mismatch between the high-level intent reflected in the descriptions of these tasks and low-level implementation details of applications. To reduce this mismatch we created an approach called *Exemplar (EXEcutable exaMPLes ARchive)* for finding highly relevant software projects from large archives of applications. After a programmer enters a natural-language query that contains high-level concepts (e.g., MIME, data sets), Exemplar retrieves applications that implement these concepts. Exemplar ranks applications in three ways. First, we consider the descriptions of applications. Second, we examine the Application Programming Interface (API) calls used by applications. Third, we analyze the dataflow among those API calls. We performed two case studies (with professional and student developers) to evaluate how these three rankings contribute to the quality of the search results from Exemplar. The results of our studies show that the combined ranking of application descriptions and API documents yields the most-relevant search results. We released Exemplar and our case study data to the public.

Index Terms—Source code search engines, information retrieval, concept location, open source software, mining software repositories, software reuse.

1 Introduction

PROGAMMERS face many challenges when attempting to locate source code to reuse [42]. One key problem of finding relevant code is the mismatch between the high-level intent reflected in the descriptions of software and low-level implementation details. This problem is known as the *concept assignment problem* [6]. Search engines have been developed to address this problem by matching keywords in queries to words in the descriptions of applications, comments in their source code, and the names of program variables and types. These applications come from repositories which may contain thousands of software projects. Unfortunately, many repositories are polluted with poorly functioning projects [21]; a match between a keyword from the query with a word in the description or in the source code of an application does not guarantee that this application is relevant to the query.

Many source code search engines return snippets of code that are relevant to user queries. Programmers typically need to overcome a high cognitive distance [25] to understand how to use these code snippets. Moreover, many of these code fragments are likely to appear very similar [12]. If code fragments are retrieved in the contexts of executable applications, it makes it easier for programmers to understand how to reuse these code fragments.

Manuscript received X Mon. 201X.

For information on obtaining reprints of this article, please send e-mail to: tse@computer.org, and reference IEEECS Log Number TSE-0000-0000. Digital Object Identifer no. 00.0000/TSE.201X.00000.

Existing code search engines (e.g., Google Code Search, SourceForge) often treat code as plain text where all words have unknown semantics. However, applications contain functional abstractions in a form of API calls whose semantics are well-defined. The idea of using API calls to improve code search was proposed and implemented elsewhere [14], [8]; however, it was not evaluated over a large codebase using a standard information retrieval methodology [30, pages 151-153].

We created an application search system called Exemplar (EXEcutable exaMPLes ARchive) as part of our Searching, Selecting, and Synthesizing (S³) architecture [35]. Exemplar helps users find highly relevant executable applications for reuse. Exemplar combines three different sources of information about applications in order to locate relevant software: the textual descriptions of applications, the API calls used inside each application, and the dataflow among those API calls. We evaluated the contributions by these different types of information in two separate case studies. First, in Section 6, we compared Exemplar (in two configurations) to SourceForge. We analyzed the results of that study in Section 7 and created a new version of Exemplar. We evaluated our updates to Exemplar in Section 8. Our key finding is that our search engine's results improved when considering the API calls in applications instead of only the applications' descriptions. We have made Exemplar and the results of our case studies available to the public¹.

1. http://www.xemplar.org (verified 03/28/2011)

C. McMillan and D. Poshyvanyk are with the Department of Computer Science, College of William & Mary, Williamsburg, VA, 23185.
 E-mail: {cmc, denys}@cs.wm.edu

M. Grechanik, C. Fu, and Q. Xie are with Accenture Technology Labs, Chicago, IL, 60601.
 E-mail: {mark.grechanik, chen.fu, qing.xie}@accenture.com

2 EXEMPLAR APPROACH

2.1 The Problem

A direct approach for finding highly relevant applications is to search through the descriptions and source code of applications to match keywords from queries to the names of program variables and types. This approach assumes that programmers choose meaningful names when creating source code, which is often not the case [2].

This problem is partially addressed by programmers who create meaningful descriptions of the applications in software repositories. However, state-of-the-art search engines use exact matches between the keywords from queries, the words in the descriptions, and the source code of applications. Unfortunately, it is difficult for users to guess exact keywords because "no single word can be chosen to describe a programming concept in the best way" [11]. The vocabulary chosen by a programmer is also related to the concept assignment problem because the terms in the high-level descriptions of applications may not match terms from the low-level implementation (e.g., identifier names and comments).

2.2 Key Ideas

Suppose that a programmer needs to encrypt and compress data. A programmer will naturally turn to a search engine such as SourceForge² and enter keywords such as encrypt and compress. The programmer then looks at the source code of the programs returned by these search engines to check to see if some API calls are used to encrypt and compress data. The presence of these API calls is a good starting point for deciding whether to check these applications further.

What we seek is to augment standard code search to include help documentations of widely used libraries, such as the standard *Java Development Kit* (*JDK*)³. Existing engines allow users to search for specific API calls, but knowing in advance what calls to search for is hard. Our idea is to match keywords from queries to words in help documentation for API calls. These help documents are descriptions of the functionality of API calls as well as the usage of those calls. In Exemplar, we extract the help documents that come in the form of *JavaDocs*. Programmers trust these documents because the documents come from known and respected vendors, were written by different people, reviewed multiple times, and have been used by other programmers who report their experience at different forums [10].

We also observe that relations between concepts entered in queries are often reflected as dataflow links between API calls that implement these concepts in the program code. This observation is closely related to the concept of the *software reflexion models* formulated by Murphy, Notkin, and Sullivan. In these models, relations between elements of high-level models (e.g., processing elements of software architectures) are preserved in their implementations in source code [33][32]. For example, if the user enters keywords secure and send,

- 2. http://sourceforge.net/ (verified 03/28/2011)
- 3. http://www.oracle.com/technetwork/java/javase/downloads/index.html (verified 03/28/2011)

and the corresponding API calls encrypt and email are connected via some dataflow, then an application with these connected API calls are more relevant to the query than applications where these calls are not connected.

Consider two API calls string encrypt() and void email(string). After the call encrypt is invoked, it returns a string that is stored in some variable. At some later point a call to the function email is made and the variable is passed as the input parameter. In this case these functions are connected using a dataflow link which reflects the implicit logical connection between keywords in queries. Specifically, the data should be encrypted and then sent to some destination.

2.3 Motivating Example

Exemplar returns applications that implement the tasks described in by the keywords in user queries. Consider the following task: find an application for sharing, viewing, and exploring large data sets that are encoded using MIME, and the data can be stored using key value pairs. Using the following keywords MIME, type, data, an unlikely candidate application called BIOLAP is retrieved using Exemplar with a high ranking score. The description of this application matches only the keyword data, and yet this application made it to the top ten of the list.

BIOLAP uses the class MimeType, specifically its method getParameterMap, because it deals with MIME-encoded data. The descriptions of this class and this method contain the desired keywords, and these implementation details are highly-relevant to the given task. BIOLAP does not show on the top 300 list of retrieved applications when the search is performed with the SourceForge search engine.

2.4 Fundamentals of Exemplar

Consider the process for standard search engines (e.g., Sourceforge, Google code search⁴, Krugle⁵) shown in Figure 1(a). A keyword from the query is matched against words in the descriptions of the applications in some repository (Sourceforge) or words in the entire corpus of source code (Google Code Search, Krugle). When a match is found, applications app_1 to app_n are returned.

Consider the process for Exemplar shown in Figure 1(b). Keywords from the query are matched against the descriptions of different documents that describe API calls of widely used software packages. When a match is found, the names of the API calls $call_1$ to $call_k$ are returned. These names are matched against the names of the functions invoked in these applications. When a match is found, applications app_1 to app_n are returned.

In contrast to the keyword matching functionality of standard search engines, Exemplar matches keywords with the descriptions of the various API calls in help documents. Since a typical application invokes many API calls, the help documents associated with these API calls are usually written by different people who use different vocabularies. The richness

- 4. http://www.google.com/codesearch (verified 03/28/2011)
- 5. http://opensearch.krugle.org (verified 03/28/2011)

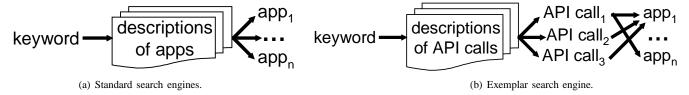


Fig. 1. Illustrations of the processes for standard and Exemplar search engines.

of these vocabularies makes it more likely to find matches, and produce API calls API call₁ to API call_k. If some help document does not contain a desired match, some other document may yield a match. This is how we address the vocabulary problem [11].

As it is shown in Figure 1(b), API calls API call₁, API call₂, and API call₃ are invoked in the app₁. It is less probable that the search engine fails to find matches in help documents for all three API calls, and therefore the application app₁ will be retrieved from the repository.

Searching help documents produces additional benefits. API calls from help documents (that match query keywords) are linked to locations in the project source code where these API calls are used thereby allowing programmers to navigate directly to these locations and see how high-level concepts from queries are implemented in the source code. Doing so solves an instance of the concept location problem [34].

3 RANKING SCHEMES

3.1 Components of Ranking

There are three components that compute different scores in the Exemplar ranking mechanism: a component that computes a score based on word occurrences in project descriptions (WOS), a component that computes a score based on the relevant API calls (RAS), and a component that computes a score based on dataflow connections between these calls (DCS). The total ranking score is the weighted sum of these three ranking scores.

We designed each ranking component to produce results from different perspectives (e.g., application descriptions, API calls, and dataflows among the API calls). The following three sections describe the components. Section 4 discusses the implentation of the components and includes important technical limitations that we considered when building Exemplar. We examine how WOS, RAS, and DCS each contribute to the results given by Exemplar in Section 7. Section 7 also covers the implications of our technical considerations.

3.2 WOS Ranking Scheme

The WOS component uses the *Vector Space Model* (VSM), which is a ranking function used by search engines to rank matching documents according to their relevance to a given search query. VSM is a bag-of-words retrieval technique that ranks a set of documents based on the terms appearing in each document as well as the query. Each document is modeled as a vector of the terms it contains. The weights of those terms in each document are calculated in accordance to the

Term Frequency/Inverse Document Frequency (TF/IDF). Using TF/IDF, the weight for a term is calculated as $tf = \frac{n}{\sum_k n_k}$ where n is the number of occurrences of the term in the document, and $\sum_k n_k$ is the sum of the number of occurences of the term in all documents. Then the similarities among the documents are calculated using the cosine distance between each pair of documents $cos(\theta) = \frac{d_1 \cdot d_2}{\|d_1\| \|d_2\|}$ where d_1 and d_2 are document vectors.

3.3 RAS Ranking Scheme

The documents in our approach are the different documents that describe each API call (e.g., each JavaDoc). The collection of API documents is defined as $D_{API} = (D_{API}^1, D_{API}^2, \dots, D_{API}^k)$. A corpus is created from D_{API} and represented as the termby-document $m \times k$ matrix M, where m is the number of terms and k is the number of API documents in the collection. A generic entry a[i,j] in this matrix denotes a measure of the weight of the i^{th} term in the j^{th} API document [40].

API calls that are relevant to the user query are obtained by ranking documents, D_{API} that describe these calls as relevant to the query Q. This relevance is computed as a conceptual similarity, C, (i.e., the length-normalized inner product) between the user query, Q, and each API document, D_{API} . As a result the set of triples $\langle A, C, n \rangle$ is returned, where A is the API call, n is the number of occurrences of this API call in the application with the conceptual similarity, C, of the API call documentation to query terms.

The API call-based ranking score for the application, j, is

 $\sum_{ras}^{p} n_{i}^{j} \cdot C_{i}^{j}$ computed as $S_{ras}^{j} = \frac{\sum_{i=1}^{p} n_{i}^{j} \cdot C_{i}^{j}}{|A|^{j}}$, where $|A|^{j}$ is the total number of API calls in the application j, and p is the number of API calls retrieved for the query.

3.4 DCS Ranking Scheme

To improve the precision of ranking we derive the structure of connections between API calls and use this structure as an important component in computing rankings. The standard syntax for invoking an API call is t $var=o.callname(p_1,...,p_n)$. The structural relations between API calls reflect compositional properties between these calls. Specifically, it means that API calls access and manipulate data at the same memory locations.

There are four types of dependencies between API calls: input, output, true, and anti-dependence [31, page 268]. True dependence occurs when the API call f write a memory location that the API call g later reads (e.g., var=f(...); ...; g(var,...);). Anti-dependence occurs when the API call f

reads a memory location that the API call g later writes (e.g., f(var,...), ...; var=g(...);). Output dependence occurs when the API calls f and g write the same memory location. Finally, input dependence occurs when the API calls f and g read the same memory location.

Consider an all-connected graph (i.e., a clique) where nodes are API calls and the edges represent dependencies among these calls for one application. The absence of an edge means that there is no dependency between two API calls. Let the total number of connections among n retrieved API calls be less or equal to n(n-1). Let a connection between two distinct API calls in the application be defined as Link; we assign some weight w to this Link based on the strength of the dataflow or control flow dependency type. The ranking is normalized to be between 0 and 1.

The API call connectivity-based ranking score for the ap-

plication, j, is computed as $S_{dcs}^j = \frac{\sum_{i=1}^{n(n-1)} w_i^j}{n(n-1)}$, where w_i is the weight to each type of flow dependency for the given link Link, such that $1 > w_i^{true} > w_i^{anti} > w_i^{output} > w_i^{input} > 0$. The intuition behind using this order is that these dependencies contribute differently to ranking heuristics. Specifically, using the values of the same variable in two API calls introduces a weaker link as compared to the true dependency where one API call produces a value that is used in some other API call.

3.5 Integrated Scheme

The final ranking score is computed as $S = \lambda_{wos}S_{wos} + \lambda_{ras}S_{ras} + \lambda_{dcs}S_{dcs}$, where λ is the interpolation weight for each type of the score. These weights are determined independently of queries unlike the scores, which are query-dependent. Adjusting these weights enables experimentation with how underlying structural and textual information in application affects resulting ranking scores. The formula for S remains the same throughout this paper, and all three weights were equal during the case study in Section 5. We explore alterations to Exemplar, including λ , based on the case study results in Section 7.

4 IMPLEMENTATION DETAILS

Figure 2 shows the architecture of Exemplar. In this section we step through Figure 2 and describe some technical details behind Exemplar.

Two crawlers, *Application Extractor* and *API Call Extractor* populate Exemplar with data from SourceForge. We currently have run the crawlers on SourceForge and obtained more than 8,000 Java projects containing 414,357 files⁶. The Application Extractor downloads the applications and extracts the descriptions and source code of those applications (the Application Metadata (1)). The API Call Extractor crawls the source code from the applications for the API calls that theyuse, the descriptions of the API calls, and the dataflow amoung those calls (the API Call Metadata (2)). The API Call Extractor ran with 65 threads for over 50 hours on 30 computers:

three machines have two dual-core 3.8Ghz EM64T Xeon processors with 8Gb RAM, two have four 3.0Ghz EM64T Xeon CPUs with 32Gb RAM, and the rest have one 2.83Ghz quad-core CPU and 2Gb RAM. The API Call Extractor found nearly twelve million API invocations from the JDK 1.5 in the applications. It also processes the API calls for their descriptions, which in our case are the JavaDocs for those API calls.

Our approach relies on the tool PMD ⁷ for computing approximate dataflow links, which are based on the patterns described in Section 3.4. PMD extracts data from individual Java source files, so we are only able to locate dataflow links among the API calls as they are used in any one file. We follow the variables visible in each scope (e.g., global variables plus those declared in methods). We then look at each API call in the scope of those variables. We collect the input parameters and output of those API calls. We then analyze this input and output for dataflow. For example, if the output of one API call is stored in a variable which is then used as input to another API call, then there is dataflow between those API calls. Note that our technique is an approximation and can produce both false positive and false negatives. Determining the effects of this approximation on the quality of Exemplar's results is an area of future work.

The *Retrieval Engine* locates applications in two ways (3). First, the input to the Retrieval Engine is the user query, and the engine matches keywords in this query (5) to keywords in the descriptions of applications. Second, the Retrieval Engine finds descriptions of API calls which match keywords ⁸. The Retrieval Engine then locates applications which use those API calls. The engine outputs a list of Retrieved Applications (6).

The *Ranking Engine* uses the three ranking schemes from Section 3 (WOS, RAS, and DCS) to sort the list of retrieved applications (7). The Ranking Engine depends on three sources of information: descriptions of applications, the API calls used by each application, and the dataflow among those API calls (4). The Ranking Engine uses Lucene⁹, which is based on VSM, to implement WOS. The combination of the ranking schemes (see Section 3.5) determines the relevancy of the applications. The Relevant Applications are then presented to the user (8).

5 Case Study Design

Typically, search engines are evaluated using manual relevance judgments by experts [30, pages 151-153]. To determine how effective Exemplar is, we conducted a case study with 39 participants who are professional programmers. We gave a list of tasks described in English. Our goal is to evaluate how well these participants can find applications that match given tasks using three different search engines: Sourceforge (SF) and Exemplar with (EWD) and without (END) dataflow links as part of the ranking mechanism. We chose to compare Exemplar with Sourceforge because the latter has a popular search

^{7.} http://pmd.sourceforge.net/ (verified 03/28/2011)

Exemplar limits the number of relevant API calls it retrieves for each query to 200. This limit was necessary due to performance constraints. See Section 7.4

^{9.} http://lucene.apache.org (verified 03/28/2011)

Experiment	Group	Search Engine	Task Set
	G1	EWD	T1
1	G2	SF	T2
	G3	END	T3
	G1	END	T2
2	G2	EWD	T3
	G3	SF	T1
	G1	SF	T3
3	G2	END	T1
	G3	EWD	T2

TABLE 1

Plan for the case study of Exemplar and Sourceforge.

engine with the largest open source Java project repository, and Exemplar is populated with Java projects from this repository.

5.1 Methodology

We used a cross validation study design in a cohort of 39 participants who were randomly divided into three groups. We performed three separate experiments during the study. In each experiment, each group was given a different search engine (i.e., SF, EWD, or END) as shown in Table 1. Then, in the experiments, each group would be asked to use a different search engine than that group had used before. The participants would use the assigned engine to find applications for given tasks. Each group used a different set of tasks in each experiment. Thus each participant used each search engine on different tasks in this case study. Before the study we gave a one-hour tutorial on using these search engines to find applications for tasks.

Each experiment consisted of three steps. First, participants translated tasks into a sequence of keywords that described key concepts of applications that they needed to find. Then, participants entered these keywords as queries into the search engines (the order of these keywords does not matter) and obtained lists of applications that were ranked in descending order.

The next step was to examine the returned applications and to determine if they matched the tasks. Each participant

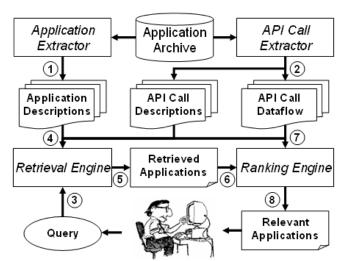


Fig. 2. Exemplar architecture.

accomplished this step by him or herself, assigning a confidence level, C, to the examined applications using a four-level Likert scale. We asked participants to examine only top ten applications that resulted from their searches. We evaluated only the top ten results because users of search engines rarely look beyond the tenth result [13] and because other source code search engines have been evaluated using the same number of results [19].

The guidelines for assigning confidence levels are the following.

- Completely irrelevant there is absolutely nothing that the participant can use from this retrieved project, nothing in it is related to your keywords.
- Mostly irrelevant only few remotely relevant code snippets or API calls are located in the project.
- 3) Mostly relevant a somewhat large number of relevant code snippets or API calls in the project.
- Highly relevant the participant is confident that code snippets or API calls in the project can be reused.

Twenty-six participants are Accenture employees who work on consulting engagements as professional Java programmers for different client companies. Remaining 13 participants are graduate students from the University of Illinois at Chicago who have at least six months of Java experience. Accenture participants have different backgrounds, experience, and belong to different groups of the total Accenture workforce of approximately 180,000 employees. Out of 39 participants, 17 had programming experience with Java ranging from one to three years, and 22 participants reported more than three years of experience writing programs in Java. Eleven participants reported prior experience with Sourceforge (which is used in this case study), 18 participants reported prior experience with other search engines, and 11 said that they never used code search engines. Twenty six participants have bachelor degrees and thirteen have master degrees in different technical disciplines.

5.2 Precision

Two main measures for evaluating the effectiveness of retrieval are precision and recall [49, page 188-191]. The precision is calculated as $P_r = \frac{\text{relevant}}{\text{retrieved}}$, where relevant is the number of retrieved applications that are relevant and retrieved is the total number of applications retrieved. The precision of a ranking method is the fraction of the top r ranked documents that are relevant to the query, where r=10 in this case study. Relevant applications are counted only if they are ranked with the confidence levels 4 or 3. The precision metrics reflects the accuracy of the search. Since we limit the investigation of the retrieved applications to top ten, the recall is not measured in this study.

5.3 Discounted Cumulative Gain

Discounted Cumulative Gain (DCG) is a metric for analyzing the effectiveness of search engine results [1]. The intuition behind DCG is that search engines should not only return relevant results, but should rank those results by relevancy. Therefore, DCG rewards search engines for ranking relevant results above irrelevant ones. We calculate the DCG for the top 10 results from each engine because we collect confidence values for these results. We compute DCG according to this formula: $G = C_1 + \sum_{i=2}^{10} \frac{C_i}{log_2}$, where C_1 is the confidence value of the result in the first position and C_i is the confidence value of the result in the ith position. We normalize the DCG using the following formula: $NG = \frac{G}{iG}$, where iG is the ideal DCG in the case when the confidence value for the first ten results is always 4 (indicating that all ten results are highly-relevant). We refer to normalized DCG as NG in the remainder of this paper.

5.4 Hypotheses

We introduce the following null and alternative hypotheses to evaluate how close the means are for the confidence levels (*C*s) and precisions (*P*s) for control and treatment groups. Unless we specify otherwise, participants of the treatment group use either END or EWD, and participants of the control group use SF. We seek to evaluate the following hypotheses at a 0.05 level of significance.

- H_{0-null} The primary null hypothesis is that there is no difference in the values of confidence level and precision per task between participants who use SF, EWD, and END.
- H_{0-alt} An alternative hypothesis to H_{0-null} is that there is statistically significant difference in the values of confidence level and precision between participants who use SF, EWD, and END.

Once we test the null hypothesis H_{0-null} , we are interested in the directionality of means, μ , of the results of control and treatment groups. We are interested to compare the effectiveness of EWD versus the END and SF with respect to the values of C, P, and NG.

- H_1 (C of EWD versus SF) The effective null hypothesis is that $\mu_C^{EWD} = \mu_C^{SF}$, while the true null hypothesis is that $\mu_C^{EWD} \le \mu_C^{SF}$. Conversely, the alternative hypothesis is $\mu_C^{EWD} > \mu_C^{SF}$.
- H_2 (P of EWD versus SF) The effective null hypothesis is that $\mu_P^{EWD} = \mu_P^{SF}$, while the true null hypothesis is that $\mu_P^{EWD} \le \mu_P^{SF}$. Conversely, the alternative hypothesis is $\mu_P^{EWD} > \mu_P^{SF}$.
- H_3 (NG of EWD versus SF) The effective null hypothesis is that $\mu_{NG}^{EWD} = \mu_{NG}^{SF}$, while the true null hypothesis is that $\mu_{NG}^{EWD} \le \mu_{NG}^{SF}$. Conversely, the alternative hypothesis is $\mu_{NG}^{EWD} > \mu_{NG}^{SF}$.
- H_4 (C of EWD versus END) The effective null hypothesis is that $\mu_C^{EWD} = \mu_C^{END}$, while the true null hypothesis is that $\mu_C^{EWD} \le \mu_C^{END}$. Conversely, the alternative is $\mu_C^{EWD} > \mu_C^{END}$.
- H_5 (P of EWD versus END) The effective null hypothesis is that $\mu_P^{EWD} = \mu_P^{END}$, while the true null hypothesis is that $\mu_P^{EWD} \le \mu_P^{END}$. Conversely, the alternative is $\mu_P^{EWD} > \mu_P^{END}$.
- H_6 (NG of EWD versus END) The effective null hypothesis is that $\mu_{NG}^{EWD} = \mu_{NG}^{END}$, while the true null hypoth-

- esis is that $\mu_{NG}^{EWD} \le \mu_{NG}^{END}$. Conversely, the alternative is $\mu_{NG}^{EWD} > \mu_{NG}^{END}$.
- H_7 (C of END versus SF) The effective null hypothesis is that $\mu_C^{END} = \mu_C^{SF}$, while the true null hypothesis is that $\mu_C^{END} \leq \mu_C^{SF}$. Conversely, the alternative hypothesis is $\mu_C^{END} > \mu_C^{SF}$.
- H_8 (P of END versus SF) The effective null hypothesis is that $\mu_P^{END} = \mu_P^{SF}$, while the true null hypothesis is that $\mu_P^{END} \le \mu_P^{SF}$. Conversely, the alternative hypothesis is $\mu_P^{END} > \mu_P^{SF}$.
- H_9 (NG of END versus SF) The effective null hypothesis is that $\mu_{NG}^{END} = \mu_{NG}^{SF}$, while the true null hypothesis is that $\mu_{NG}^{END} \leq \mu_{NG}^{SF}$. Conversely, the alternative hypothesis is $\mu_{NG}^{END} > \mu_{NG}^{SF}$.

The rationale behind the alternative hypotheses to H_1 , H_2 , and H_3 is that Exemplar allows users to quickly understand how keywords in queries are related to implementations using API calls in retrieved applications. The alternative hypotheses to H_4 , H_5 , H_6 are motivated by the fact that if users see dataflow connections between API calls, they can make better decisions about how closely retrieved applications match given tasks. Finally, having the alternative hypotheses to H_7 , H_8 , and H_9 ensures that Exemplar without dataflow links still allows users to quickly understand how keywords in queries are related to implementations using API calls in retrieved applications.

5.5 Task Design

We designed 26 tasks that participants work on during experiments in a way that these tasks belong to domains that are easy to understand, and they have similar complexity. The following are two example tasks; all others may be downloaded from the Exemplar about page¹⁰.

- 1. "Develop a universal sound and voice system that allows users to talk, record audio, and play MIDI records. Users should be able to use open source connections with each other and communicate. A GUI should enable users to save conversations and replay sounds."
- 2. "Implement an application that performs pattern matching operations on a character sequences in the input text files. The application should support iterating through the found sequences that match the pattern. In addition, the application should support replacing every subsequence of the input sequence that matches the pattern with the given replacement string."

Additional criteria for these tasks is that they should represent real-world programming tasks and should not be biased towards any of the search engines that are used in this experiment. Descriptions of these tasks should be flexible enough to allow participants to suggest different keywords for searching. This criteria significantly reduces any bias towards evaluated search engines.

10. http://www.cs.wm.edu/semeru/exemplar/#casestudy (verified 03/28/2011)

5.6 Normalizing Sources of Variations

Sources of variation are all issues that could cause an observation to have a different value from another observation. We identify sources of variation as the prior experience of the participants with specific applications retrieved by the search engines in this study, the amount of time they spend on learning how to use search engines, and different computing environments which they use to evaluate retrieved applications. The first point is sensitive since some participants who already know how some retrieved applications behave are likely to be much more effective than other participants who know nothing of these applications.

We design this experiment to drastically reduce the effects of covariates (i.e., nuisance factors) in order to normalize sources of variations. Using the cross-validation design we normalize variations to a certain degree since each participant uses all three search engines on different tasks.

5.7 Tests and The Normality Assumption

We use one-way ANOVA, and randomization tests [44] to evaluate the hypotheses. ANOVA is based on an assumption that the population is normally distributed. The law of large numbers states that if the population sample is sufficiently large (between 30 to 50 participants), then the central limit theorem applies even if the population is not normally distributed [43, pages 244-245]. Since we have 39 participants, the central limit theorem applies, and the above-mentioned tests have statistical significance.

5.8 Threats to Validity

In this section, we discuss threats to the validity of this case study and how we address these threats.

5.8.1 Internal Validity

Internal validity refers to the degree of validity of statements about cause-effect inferences. In the context of our experiment, threats to internal validity come from confounding the effects of differences among participants, tasks, and time pressure.

Participants. Since evaluating hypotheses is based on the data collected from participants, we identify two threats to internal validity: Java proficiency and motivation of participants.

Even though we selected participants who have working knowledge of Java as it was documented by human resources, we did not conduct an independent assessment of how proficient these participants are in Java. The danger of having poor Java programmers as participants of our case study is that they can make poor choices of which retrieved applications better match their queries. This threat is mitigated by the fact that all participants from Accenture worked on successful commercial projects as Java programmers.

The other threat to validity is that not all participants could be motivated sufficiently to evaluate retrieved applications. We addressed this threat by asking participants to explain in a couple of sentences why they chose to assign certain confidence level to applications, and based on their results we financially awarded top five performers. Tasks. Improper tasks pose a big threat to validity. If tasks are too general or trivial (e.g., open a file and read its data into memory), then every application that has file-related API calls will be retrieved, thus creating bias towards Exemplar. On the other hand, if application and domain-specific keywords describe task (e.g., genealogy and GENTECH), only a few applications will be retrieved whose descriptions contain these keywords, thus creating a bias towards Sourceforge. To avoid this threat, we based the task descriptions on a dozen specifications of different software systems that were written by different people for different companies. The tasks we used in the case study are available for download at the Exemplar website ¹¹.

Time pressure. Each experiment lasted for two hours, and for some participants it was not enough time to explore all retrieved applications for each of eight tasks. It is a threat to validity that some participants could try to accomplish more tasks by shallowly evaluating retrieved applications. To counter this threat we notified participants that their results would be discarded if we did not see sufficient reported evidence of why they evaluated retrieved applications with certain confidence levels.

5.8.2 External Validity

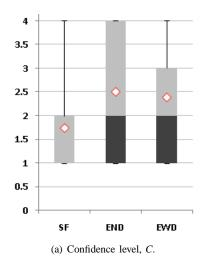
To make results of this case study generalizable, we must address threats to external validity, which refer to the generalizability of a casual relationship beyond the circumstances of our case study. The fact that supports the validity of the case study design is that the participants are highly representative of professional Java programmers. However, a threat to external validity concerns the usage of search tools in the industrial settings, where requirements are updated on a regular basis. Programmers use these updated requirements to refine their queries and locate relevant applications using multiple iterations of working with search engines. We addressed this threat only partially, by allowing programmers to refine their queries multiple times.

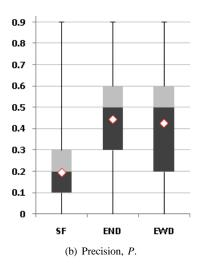
In addition, it is sometimes the case when engineers perform multiple searches using different combinations of keywords, and they select certain retrieved applications from each of these search results. We believe that the results produced by asking participants to decide on keywords and then perform a single search and rank applications do not deviate significantly from the situation where searches using multiple (refined) queries are performed.

Another threat to external validity comes from different sizes of software repositories. We populated Exemplar's repository with all Java projects from the Sourceforge repository to address this threat to external validity.

Finally, the help documentation that we index in Exemplar is an external threat to validity because this documentation is provided by a third-party, and its content and format may vary. We addressed this thread to validity by using the Java documentation extracted as JavaDocs from the official Java Development Kit, which has a uniform format.

11. http://www.xemplar.org, follow the "About Exemplar" link to the "Case Study" section.





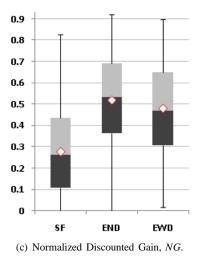


Fig. 3. Statistical summary of the results of the case study for *C* and *P*. The center point represents the mean. The dark and light gray boxes are the lower and upper quartiles, respectively. The thin line extends from the minimum to the maximum value.

Н	Var	Approach	Samples	Min	Max	Median	μ	C	p
H_1	С	EWD SF	1273 1273	1 1	4 4	2 1	2.35 1.82	-0.02	< 0.0001
H_2	P	EWD SF	76 76	0.12 0.075	0.74 0.73	0.42 0.48	0.41 0.46	0.34	< 0.0001
H_3	NG	EWD SF	76 76	0.02	0.89 0.83	0.47 0.26	0.48 0.28	-0.05	< 0.0001
H_4	С	EWD END	1273 1273	1 1	4 4	2 3	2.35 2.47	0.01	< 0.0001
H_5	P	EWD END	76 76	0.12 0.075	0.74 0.73	0.42 0.48	0.41 0.46	0.41	0.78927
H ₆	NG	EWD END	76 76	0.02	0.89 0.92	0.47 0.53	0.48 0.52	-0.02	0.71256
<i>H</i> ₇	С	END SF	1307 1307	1 1	4 4	3 1	2.47 1.84	-0.02	< 0.0001
H_8	P	END SF	76 76	0.075	0.73 0.71	0.5 0.24	0.47 0.27	0.4	< 0.0001
<i>H</i> ₉	NG	END SF	76 76	0	0.92 0.83	0.53 0.26	0.52 0.28	0.08	< 0.0001

TABLE 2

Results of randomization tests of hypotheses, H, for dependent variable specified in the column Var(C, P, or NG) whose measurements are reported in the following columns. Extremal values, Median, Means, μ , and the pearson correlation coefficient, C, are reported along with the results of the evaluation of the hypotheses, i.e., statistical significance, p.

6 EMPIRICAL RESULTS

In this section, we report the results of the case study and evaluate the null hypotheses.

6.1 Variables

A main independent variable is the search engine (SF, EWD, END) that participants use to find relevant Java applications. Dependent variables are the values of confidence level, C, precision, P, and normalized discounted cumulative gain, NG. We report these variables in this section. The effect of other variables (task description length, prior knowledge) is minimized by the design of this case study.

6.2 Testing the Null Hypothesis

We used ANOVA[43] to evaluate the null hypothesis H_{0-null} that the variation in an experiment is no greater than that due

to normal variation of individuals' characteristics and error in their measurement. The results of ANOVA confirm that there are large differences between the groups for C with F = 129 > $F_{crit} = 3$ with $p \approx 6.4 \cdot 10^{-55}$ which is strongly statistically significant. The mean C for the SF approach is 1.83 with the variance 1.02, which is smaller than the mean C for END. 2.47 with the variance 1.27, and it is smaller than the mean C for EWD, 2.35 with the variance 1.19. Also, the results of ANOVA confirm that there are large differences between the groups for P with $F = 14 > F_{crit} = 3.1$ with $p \approx 4 \cdot 10^{-6}$ which is strongly statistically significant. The mean P for the SF approach is 0.27 with the variance 0.03, which is smaller than the mean P for END, 0.47 with the variance 0.03, and it is smaller than the mean P for EWD, 0.41 with the variance 0.026. Based on these results we reject the null hypothesis and we accept the alternative hypothesis H_{0-alt} .

A statistical summary of the results of the case study for *C*, *P*, and *NG* (median, quartiles, range and extreme values) are shown as box-and-whisker plots in Figure 3(a), Figure 3(b), and Figure 3(c) correspondingly with 95% confidence interval for the mean.

6.3 Comparing Sourceforge with Exemplar

To test the null hypothesis H_1 , H_2 , H_3 , H_7 , H_8 , and H_9 we applied six randomization tests, for C, P, and NG for participants who used SF and both variants of Exemplar. The results of this test are shown in Table 2. The column Samples shows that 37 out of a total of 39 participants participated in all experiments and created rankings for P (two participants missed one experiment). Samples indicates the number of results which were ranked in the case of variable C. For NG, Samples shows the number of sets of results. Based on these results we reject the null hypotheses H_1 , H_2 , H_3 , H_7 , H_8 , and H_9 , and we accept the alternative hypotheses that states that participants who use Exemplar report higher relevance and precision on finding relevant applications than those who use Sourceforge.

6.4 Comparing EWD with END

To test the null hypotheses H_4 , H_5 , and H_6 , we applied two t-tests for paired two sample for means, for C, P, and NG for participants who used END and EWD. The results of this test are shown in Table 2. Based on these results we reject the null hypothesis H_4 , and that say that **participants who use END report higher relevance when finding relevant applications than those who use EWD**. On the other hand, we fail to accept the null hypotheses H_5 and H_6 , and say that **participants who use END do not report higher precision or normalized discounted cumulative gain than those who use EWD**.

There are several explanations for this result. First, given that our dataflow analysis is imperfect, some links are missed and subsequently, the remaining links cannot affect the ranking score significantly. Second, it is possible that our dataflow connectivity-based ranking mechanism needs fine-tuning, and it is a subject of our future work. Finally, after the case study, a few participants questioned the idea of dataflow connections between API calls. A few participants had vague ideas as to what dataflow connections meant and how to incorporate them into the evaluation process. This phenomenon points to a need for better descriptions of Exemplar's internals in any future case studies.

6.5 Qualitative Analysis and User Comments

Thirty-five of the participants in the case study completed exit surveys (see Table 3) describing their experiences and opinions. Of these, 22 reported that seeing standalone fragments of the code alongside relevant applications would be more useful than seeing only software applications. Only four preferred simply applications listed in the results, while nine felt that either would be useful. Several users stated that seeing entire relevant applications provides useful context for

	Question
1	How many years of programming experience do you have?
2	What programming languages have you used and for how many years each?
3	How often do you use code search engines?
4	What code search engines have you used and for how long?
5	How often can you reuse found applications or code fragments in your work?
6	What is the biggest impediment to using code search engines, in your opinion?
7	Would you rather be able to retrieve a standalone fragment of code or an entire application with a relevant fragment of code in it?

TABLE 3

The seven questions answered by the case study participants during the exit survey. All questions were open-ended.

code fragments, while others read code in order to understand certain algorithms or processes, but ultimately re-implement the functionality themselves. After performing the case study, we responded to these comments by providing the source code directly on Exemplars results page, with links to the lines of files where relevant API calls are used. This constitutes a new feature of Exemplar, which was not available to the participants during the user study.

Nineteen of the participants reported using source code search engines rarely, six said they sometimes use source code search engines, and nine regularly. Of those that only rarely use source code search engines, eight adapted Googles web search to look for code. Meanwhile, when asked to state the biggest impediment in using source code search engines, 14 participants answered that existing engines return irrelevant results, four were mostly concerned with the quality of the returned source code, six did not answer, and 11 reported some other impediment. These results support the recent studies [42] and point to a strong need for improved code engines that return focused, relevant results. New engines should show the specific processes and useful fragments of code. We believe that searching by API calls can fill this role because calls have specific and well-defined semantics along with high-quality documentation.

The following is a selection of comments written by participants in the user study. Scanned copies of all questionnaires are publicly available on the Exemplar about page.

- "The Exemplar search is handy for finding the APIs quickly."
- "Many SourceForge projects [have] no files or archives."
- "A standalone fragment would be easy to see and determine relevance to my needs, but an entire application would allow for viewing context which would be useful."
- "[I] typically reuse the pattern/algorithm, not [the] full code."
- "Often [retrieved code or applications] give me a clue as
 to how to approach a development task, but usually the
 code is too specific to reuse without many changes."
- "Often, [with source code search engines] I find results that do not have code."

- "[I reuse code] not in its entirety, but [I] always find inspiration."
- "There seems to be a lot of time needed to understand the code found before it can be usefully applied."
- "Could the line number reference [in Exemplar] invoke a collapsible look at the code snippet?"
- "With proper keywords used, [Exemplar] is very impressive. However, it does not filter well the executables and non-code files. Overall, great for retrieving simple code snippets."
- "Most, if not all, results returned [by Exemplar] provided valuable direction/foundation for completing the required tasks."
- "During this experiment it became clear that searching for API can be much more effective than by keywords in many instances. This is because it is the APIs that determine functionality and scope potential."
- "SourceForge was not as easy to find relevant software as hoped for."
- "[Using SourceForge] I definitely missed the report within Exemplar that displays the matching API methods/calls."
- "SourceForge appears to be fairly unreliable for projects to actually contain any files."
- "Exemplar seems much more intuitive and easier to use than SourceForge."
- "Great tool to find APIs through projects."
- "It was really helpful to know what API calls have been implemented in the project while using Exemplar."

The users were overall satisfied with Exemplar, preferring it to SourceForges search. In Section 6, we found that they rated results from Exemplar with statistically-significantly higher confidence levels than SourceForge. From our examination of these surveys, we confirm the findings from our analysis in Section 6 and conclude that the participants in the case study did prefer to search for applications using Exemplar rather than SourceForge. Moreover, we conclude that the reason they preferred Exemplar is because of Exemplar's search of API documentation.

7 ANALYSIS OF USER STUDY RESULTS

During our case study of Exemplar (see Section 5), we found that the original version of Exemplar outperformed SourceForge in terms of both confidence and precision. In this section, we will explore why Exemplar outperformed SourceForge. Our goal is to identify which components of Exemplar lead to the improvements and to determine how users interpreted tasks and interacted with the source code search engine. Specifically, we intend to answer the following research questions (RQ):

- *RQ*₁ Do high Exemplar scores actually match high confidence level ranks from the participants?
- RQ2 Do the components of the Exemplar score (WOS, RAS, and DCS scores) indicate relevance of applications when the others do not (e.g., do the components capture the same or orthogonal information about retrieved software applications)?

RQ₃ Is Exemplar sensitive to differences in the user queries when those queries were generated for the same task by different users?

We want to know how we can optimize Exemplar given answers to these research questions. Additionally, we want to study how design decisions (such as whether RAS considers the frequency of API calls, see Section 4) affected Exemplar.

7.1 Comparing Scores in Confidence Levels

Exemplar computes a score for every application to represent that application's relevance to the user query (see Section 4). Ideally, higher scores will be attached to applications with greater relevance. We know from Section 6 that Exemplar returns many relevant results, but this information alone is insufficient to claim that a high score from Exemplar for an application is actually an indicator of the relevance of that application, because irrelevant applications could still obtain high scores (see Section 9).

To better understand the relationship of Exemplar ranking scores to relevance of retrieved software applications, and to answer RQ_1 , we examined the scores given to all results given by Exemplar during the user study. We also consider the Java programmers' confidence level rankings of those results. The programmers ranked results using a four-level Likert scale (see Section 5.1). We grouped Exemplars scores for applications by the confidence level provided by the case study participants for those applications. Figure 4 is a statistical summary of the scores for the results, grouped by the confidence level. These scores were obtained from Exemplar using all 209 queries that the users produced for 22 tasks during the case study¹². We have made all these results available for download from the Exemplar website so that other researchers can reproduce our analysis and the results.

7.1.1 Hypotheses for RQ_1

We want to determine to what degree the mean of the scores from Exemplar increase as the user confidence level rankings increase. We introduce the following null and alternative hypotheses to evaluate the significance of any difference at a 0.05 level of confidence.

- $H_{10-null}$ The null hypothesis is that there is no difference in the values of Exemplar scores of applications among the groupings by the confidence level.
- H_{10-alt} An alternative hypothesis to $H_{10-null}$ is that there is a statistically significant difference in the values of Exemplar scores of applications among the groupings by the confidence level.

7.1.2 Testing the Null Hypothesis

The results of ANOVA for $H_{10-null}$ confirm that there are statistically-significant differences among the groupings by confidence level. Intuitively, these results mean that higher scores imply higher confidence levels from programmers. Higher confidence levels, in turn, point to higher relevance (see

12. Note that the participants only completed 22 out of 26 total tasks available.

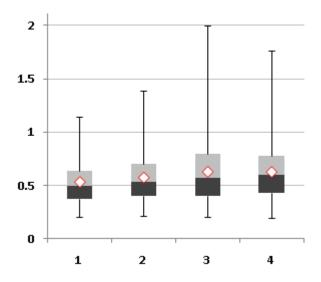


Fig. 4. Statistical summary of the scores from the case study of Exemplar. The y-axis is the score given by Exemplar during the case study. The x-axis is the confidence level given by users to results from Exemplar.

Section 5). Table 6 shows the F-value, P-value, and critical F-value for the variance among the groups. We reject the null hypothesis $H_{10-null}$ because the F > F_{critical}. Additionally, P < 0.05. Therefore, we find evidence supporting the alternative hypothesis H_{10-alt} .

Finding supporting evidence for H_{10-alt} suggests that we can answer RQ_1 . To confirm these results, however, we grouped the results in terms of relevant (e.g., confidence 3 or 4) and non-relevant (e.g., confidence 1 or 2), and tested the difference of these groups. A randomization test of these groups showed a P-value of < 0.0001, which provides further evidence for answering RQ_1 . Therefore, we find that higher Exemplar scores do in fact match to higher confidence level rankings from participants in the user study.

7.2 Principal Components of the Score

The relevance score that Exemplar computes for every retrieved application is actually a combination of the three metrics (WOS, RAS, and DCS) presented in Section 3. Technically, these three metrics were added together with equal weights using an affine transformation during the case study. Ideally, each of these metrics should contribute orthogonal information to the final relevance score, meaning that each metric will indicate the relevance of applications when the others might not. To analyze the degree to which WOS, RAS, and DCS contribute orthogonal information to the final score, and to address RQ_2 , we used Principal Component Analysis (PCA)[24]. PCA locates uncorrelated dimensions in a dataset and connects input parameters to these dimensions. By looking at how the inputs connect to the principal components, we can deduce how each component relates to the others.

To apply PCA, we ran Exemplar using the queries from the case study and obtained WOS, RAS, DCS, and combined scores for the top ten applications for each of the queries. We then used these scores as the input parameters to be

	PC1	PC2	PC3
Proportion	43.8%	31.5%	24.8%
Cumulative	43.8%	75.3%	100%
WOS	-0.730	0.675	0.106
RAS	0.995	0.091	-0.039
DCS	-0.010	-0.303	0.953
ALL	0.477	0.839	0.263

TABLE 4

Factor loading through Principal Component Analysis of each of the scores (WOS, RAS, and DCS) that contribute to the final score in Exemplar (ALL).

	WOS	RAS	DCS	ALL
WOS	1	-0.741	-0.104	0.142
RAS	-0.741	1	-0.046	0.482
DCS	-0.104	-0.046	1	-0.005
ALL	0.142	0.482	-0.005	1

TABLE 5
Spearman correlations of the score components to each other and to the final ranking.

analyzed. PCA identified three principal components; Table 4 shows the results of this analysis. We find that the first principal component is primarily RAS (99.5% association), the second component is somewhat linked to WOS (67.5% association), and the third component is primarily DCS (95.3% association). The final Exemplar score (denoted ALL) is linked to each of the primary components, which we expect because the input parameters combine to form the Exemplar score. Because WOS, RAS, and DCS are all positively associated with their own principal components, we conclude that each metric provides orthogonal information to Exemplar.

We also computed the Spearman correlations [43] for each input parameter to each other. These correlations are presented in Table 5. WOS and RAS are negatively correlated to one another, a fact suggesting that the two metrics contribute differently to the final ranking score. Moreover, RAS exhibits moderate correlation to the final Exemplar score, while WOS is at least positively correlated. DCS, however, is entirely uncorrelated to either RAS or WOS. We draw two conclusions given these results. First, we answer RQ_2 by observing that RAS and WOS do capture orthogonal information (see PCA results in Table 4). Second, because DCS does not correlate to the final score and because DCS did not appear to benefit Exemplar during the case study (see Section 6.4), we removed DCS from Exemplar. We do not consider DCS in any other analysis in this section.

7.2.1 Analysis of WOS and RAS

Given that WOS and RAS contribute orthogonally to the Exemplar score, we now examine whether combining them in Exemplar returns more relevant applications versus each metric individually. We judged the benefit of WOS and RAS by computing each metric for every application using the queries from the case study. We then grouped both sets of scores by the confidence level assigned to the application

	F	P	F _{critical}
$H_{10-null}$	12.31	6E-08	2.61
$H_{11-null}$	1.97	0.12	2.61
$H_{12-null}$	8.18	2E-05	2.61

TABLE 6 Results of testing $H_{10-null}$, $H_{11-null}$, and $H_{12-null}$

by the case study participants in a setup similar to that in Section 7.1. Figure 5a and 5b are statistical summaries for the WOS and RAS scores, respectively. We introduce the following null and alternative hypotheses to evaluate the significance of any difference at a 0.05 level of confidence.

 $H_{11-null}$ The null hypothesis is that there is no difference in the values of WOS scores of applications among the groupings by confidence level.

 H_{11-alt} An alternative hypothesis to $H_{11-null}$ is that there is a statistically significant difference in the values of WOS scores of applications among the groupings by confidence level.

 $H_{12-null}$ The null hypothesis is that there is no difference in the combined values of RAS scores of applications among the groupings by confidence level.

 H_{12-alt} An alternative hypothesis to $H_{12-null}$ is that there is a statistically significant difference in the values of RAS scores of applications among the groupings by confidence level.

7.2.2 Testing the Null Hypotheses

We used one-way ANOVA to evaluate $H_{11-null}$ and $H_{12-null}$ that the variation in the experiment is no greater than that due to normal variation of the case study participants choices of confidence level as well as chance matching by WOS and RAS, respectively. The results of ANOVA confirm that there are statistically-significant differences among the groupings by confidence level for RAS, but not for WOS. Table 6 shows the F-value, P-value, and critical F-value for the variance among the groups for WOS. Table 6 shows the same values for RAS. We do not reject the null hypothesis $H_{11-null}$ because $F < F_{critical}$. Additionally, P > 0.05. Therefore, we can not support the alternative hypothesis $H_{12-null}$ because the $F > F_{critical}$. P < 0.05. Therefore, we find evidence supporting the alternative hypothesis $H_{12-null}$

We finish our study of the contributions of RAS, WOS, and DCS by concluding that RAS improves the results by a statistically-significant amount. Meanwhile, we cannot infer any findings about WOS because we could not reject $H_{11-null}$. We did observe specific instances in the case study where WOS contributed to the retrieval of relevant results when RAS did not (see Section 9). Therefore, we include WOS in the final version of Exemplar, albeit with a weight reduced by 50% from 0.5 to 0.25. We also increased the weight of RAS by 50% from 0.5 to 0.75 because we found that RAS contibutes to more relevant results than WOS.

7.3 Keyword Sensitivity of Exemplar

Recent research shows that users tend to generate different kinds of queries [3]. It may be the case that different users of Exemplar create different queries which represent the same task that those users need to implement. If this occurs, some users may see relevant results, whereas others see irrelevant ones. During the case study, we provided the participants with 22 varied tasks. The participants were then free to read the tasks and generate queries on their own. Exemplar may retrieve different results for the same task given different queries, even if the participants generating those queries all interpreted the meaning of the task in the same way. This presents a threat to validity for the case study because different participants may see different results (and produce different rankings) for the same task. For example, consider Task 1 from Section 5.5. Table 7 shows two separate queries generated independently by users during the case study for this task¹³. By including more keywords, the author of the second query found three different applications than the author of the first query. In this section, we will answer RQ_3 by studing how sensitive Exemplar is to variations in the query as formulated by different users for the same task.

First, we need to know how different the queries and the results are for individual tasks. We computed the query overlap to measure how similar queries are for each task. We defined query overlap as the pairwise comparison of the number of words, which overlap for each query. The formula is $queryoverlap = \frac{|query_1 \cap query_2|}{|query_1 \cup query_2|}$ where query1 is the set of words is the first query and query2 is the set of words in the second query. For example, consider the queries "sound voice midi" and "sound voice audio midi connection gui". The queries share the words "sound", "voice", and "midi". The total set of words is "sound voice midi audio connection gui". Therefore, the query overlap is 0.5, or 50%. To obtain the query overlap for a task, we simply computed the overlap numbers for every query to every other query in the task. The queries were processed in the same way as they are in Exemplar; we did not perform stemming or removal of stop

Because we see different queries for each task, we expect to see different sets of results from Exemplar over a task. We surmise that if two users give two different queries for the same task, then Exemplar will return different results as well. We want to study the degree to which Exemplar is sensitive to changes in the query for a task. Therefore, we calculate the results overlap for each task using the formula resultsoverlap = \frac{|unique - total|}{|expected - total|}\] where total is the total number of results found for a given task, unique is the number of those results which are unique, and expected is the number of results we expect if all the results overlapped (e.g., the minimum number of unique results possible). For example, consider the situation in Table 7 where, for a single task, two users created two different queries. In the case study, participants examined the top ten results, meaning that

^{13.} We generated the results in Table 7 using Exemplar in the same configuration as in the case study, which can be accessed here: http://www.xemplar.org/original.html (verified 03/28/2011)

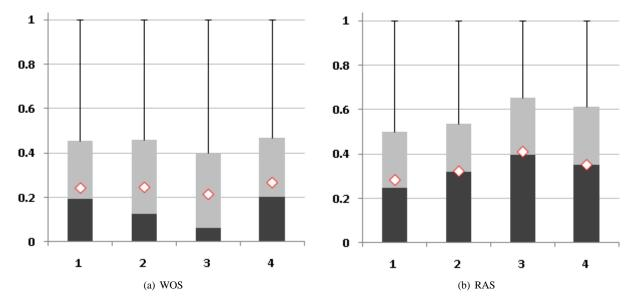


Fig. 5. Statistical summary of the WOS and RAS scores from the case study of Exemplar.

	"sound voice midi"	"sound voice audio midi connection gui"
1	Tritonus	Tritonus
2	Java Sound Res	RasmusDSP
3	RasmusDSP	Audio Develop
4	TuxGuitar	TuxGuitar
5	MidiQuickFix	MidiQuickFix
6	Audio Develop	Java Sound Res
7	FluidGUI	RPitch
8	DGuitar	DGuitar
9	Cesar	Music and Audio
10	Saiph	JVAPTools

TABLE 7

The top ten applications returned by Exemplar for two separate queries. Both queries were generated by users during the case study while reading the same task. Shaded cells indicate applications in both sets of results. Application names in bold were rated with confidence level 3 or 4 (relevant or highly-relevant) by the author of the associated query. Note: Ties of relevance scores are broken randomly; applications with identical scores may appear in a different order.

Exemplar returned 20 total results. At least ten of the results must be unique, which is the expected number if Exemplar returned the same set for all three queries. In Table 7, however, 13 of the results were unique, results overlap would be 0.7, or 70% overlapped.

Statistical summaries of the results overlap and query overlap are in Figure 6. The Spearman correlations for the overlaps was 0.356. We observe a weak correlation between results and query overlap, which we expect because more similar queries will most likely cause Exemplar to produce more similar results. Therefore, to answer RQ_3 , we do find evidence that Exemplar is sensitive to differences in the queries, even if those queries were created to address the same task.

7.4 Sensitivity to the Number of API Calls

The RAS component of Exemplar is responsible for ranking applications based on the API calls made in those applications. This component first locates a number of descriptions of API calls which match the keywords provided in the user's query. It then matches those API calls to applications which use those calls. During the case study, we limited the number of API calls that RAS considers to 200 due to performance overhead. In this section, we analyze the effect this design decision had on the search results.

The maximum number of APIs to consider is an internal parameter to Exemplar called *maxapi*. To study its effects, we first obtained all 209 queries written by participants in the case study from Section 5. We then set *maxapi* to infinity (so that potentially every API could be returned) and ran every query through Exemplar. From this run, we determined that the maximum number of API calls extracted for any query was 406. We also stored the list of results from this run.

We then ran Exemplar with various entries as input for *maxapi* ranging between 1 and 406¹⁴. We then calculated the *results overlap* for the results of each of these runs against the results from the run in which *maxapi* was set to infinity. In this way, we computed the percent of overlap of the various levels of *maxapi* with case in which all API calls are considered. The results of this analysis are summarized in Figure 7. We observe that when *maxapi* is set to a value greater than or equal to 200, the percent overlap is always above 80%, meaning that 80% of the results are identical to those in the case when all API calls are considered. We set *maxapi* to 200 in the remainder of this paper.

7.5 Sensitivity to Frequency of API Calls

The RAS component ranking considers the frequency of each API call that occurs in each application. For example, if an

14. Note that Exemplar produces the same results when *maxapi* is set to 406 and infinity since 406 was the maximum amount of API calls returned.

application A makes an API call c twice, and an application B makes an API call c only once, and c is determined to be relevant to the user query, then application A will be ranked higher than B. In Exemplar, we use static analysis to determine the API calls used by an application. Therefore, we do not know the precise number of times an API call is actually made in each application because we do not have execution information for these applications. For example, consider the situation where application A calls c twice and B calls c once. If the call to c in B occurs inside a loop, B may call c many more times than A, but we will not capture this information.

We developed a binary version of RAS to study the effects this API frequency information may cause in our case study. The binary version of RAS does not consider the frequency of each API call in the applications. More formally, the binary RAS calculates the scores according to the formula $S_{ras}^{j} = \sum_{i=1}^{p} C_{i}^{j}$

 $\frac{\overline{i=1}}{|A|^j}$, where $|A|^j$ is the total number of API calls in the application j, and p is the number of API calls retrieved for the query.

We then executed Exemplar using the 209 queries from the case study in Section 5 for both the binary version of RAS and the RAS that considers frequencies of API calls as described in Section 3.3. We computed the *results overlap* between the results for both. The mean overlap for the results of every query was 93.2%. The standard deviation was 13.4%. Therefore, we conclude that the results from Exemplar with the binary version of RAS are not dramatically different from the frequency-based version of RAS. We use the frequency-based version of RAS in the remainder of this paper.

8 EVALUATION OF CHANGES TO EXEMPLAR

We made several alterations to Exemplar based on our analysis in Section 7. Specifically, we removed DCS, rebalanced the weights of WOS and RAS (to 0.25 and 0.75), and updated the

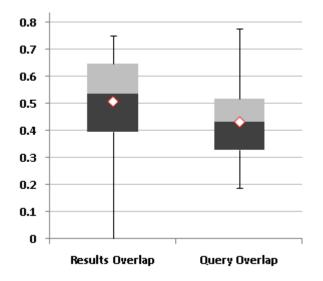


Fig. 6. Statistical summary of the overlaps for tasks. The x-axis is the type of overlap. The y-axis is the value of the overlap.

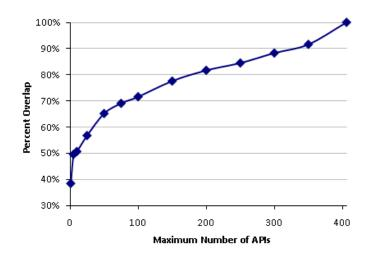


Fig. 7. A chart of the results overlap from various levels of *maxapi*. The x-axis is the value of the overlap. The y-axis is the value of *maxapi*.

Experiment	Group	Search Engine	Task Set
1	G1	NEW	T1
1	G2	OLD	T2
2	G1	OLD	T2
2	G2	NEW	T1

TABLE 8 Plan for the case study of Exemplar_{NEW} and Exemplar_{OLD}.

interface so that project source code is visible without downloading whole projects. We compare the quality of the results from the updated version of Exemplar against the previous version. In this study, we refer to the previous Exemplar as Exemplar $_{OLD}$ and the new Exemplar as Exemplar $_{NEW}$.

8.1 Methodology

We performed a case study identical in design to that presented in Section 5, except that we evaluate two engines (Exemplar_{NEW}, Exemplar_{OLD}) instead of three (EWN, END, SF). Table 8 outlines the study. We chose END to represent the old Exemplar because END was the best-performing configuration. In this case, we randomly divided 26 case study participants¹⁵ into two groups. There were two experiments, and both groups participated in each. In each experiment, each group was given a different search engine (e.g., Exemplar_{NEW} or Exemplar_{OLD}) and a set of tasks. The participants then generated queries for each task and entered those queries into the specifed search engine. The participants rated each result on a four-point Likert scale as in Section 5. From these ratings, we computed the three measures confidence (C), precision (P), and normalized discounted cumulative gain (NG).

15. Nine of the participants in this study were graduate students from the University of Illinois at Chicago. Five were graduate students at the College of William & Mary. Ten were undergraduate students at William & Mary. We reimbursed the participants \$35 after the case study.

8.2 Hypotheses

We introduce the following null and alternative hypotheses to evaulate the differences in the metrics at a 0.05 confidence level.

 H_{13} The null hypothesis is that there is no difference in the values of C for Exemplar_{NEW} versus Exemplar_{OLD}. Conversely, the alternative is that there is statistically significant difference in the values of C for Exemplar_{NEW} versus Exemplar_{OLD}.

 H_{14} The null hypothesis is that there is no difference in the values of P for Exemplar_{NEW} versus Exemplar_{OLD}. Conversely, the alternative is that there is statistically significant difference in the values of P for Exemplar_{NEW} versus Exemplar_{OLD}.

 H_{15} The null hypothesis is that there is no difference in the values of NG for Exemplar_{NEW} versus Exemplar_{OLD}. Conversely, the alternative is that there is statistically significant difference in the values of NG for Exemplar_{NEW} versus Exemplar_{OLD}.

8.3 Results

We applied randomization tests to evaluate the hypotheses H_{13} , H_{14} , and H_{15} . The results of this test are in Table 9. We do not reject the null hypothesis H_{14} because the P-value is greater than 0.05. Therefore, participants do not report a statistically-significant difference in terms of precision of the results. On the other hand, we reject the null hypotheses H_{13} and H_{15} , meaning that participants report higher confidence level in the results. Also, the participants report higher normalized discounted cumulative gain when using Exemplar $_{NEW}$ versus Exemplar $_{OLD}$.

The difference in average confidence level between the updated and original versions of Exemplar is statistically significant, as seen in Figure 8(a), though the difference is very small. The difference in precision is not statistically significant (see Figure 8(b)). One explanation for the small size of this difference is that both versions of Exemplar return the same sets of applications to the user. Returning the same set of applications is expected because both Exemplar $_{NEW}$ and Exemplar $_{OLD}$ use the same underlying information to locate these applications (e.g., API calls and project descriptions). The order of the results is also important, and the new version of Exemplar does return the more-relevant results in higher positions, as reported by the normalized discounted cumulative gain (NG, see Figure 8(c)).

Table 10 illustrates an example of the improvement made by Exemplar_{NEW}. This table includes the results for the same query on both engines as well as the confidence level for the applications as reported by a participant in the case study. The normalized discounted cumulative gain is higher in this example for Exemplar_{NEW} than Exemplar_{OLD}. Even though a majority of the applications are shared by both sets of results, Exemplar_{NEW} organizes the results such that the most-relevant applications appear sooner.

"glyph painting"								
Exemplar $_{OL}$	D	Exemplar _{NEW}						
Jazilla	1	Jazilla	1					
DrawSWF	4	DrawSWF	4					
Image inpainting	1	McBilliards	3					
SandboxPix	1	Waba for Dos	3					
McBilliards	3	BioGeoTools	1					
Waba for Dos	3	TekMath	2					
BioGeoTools	1	SWTSwing	0					
TekMath	2	Java2C	0					
SWTSwing	0	JSpamAssassin	0					
DESMO-J	0	netx	0					
NG Top 6	0.5143		0.5826					
NG Top 10	0.4247		0.4609					

TABLE 10

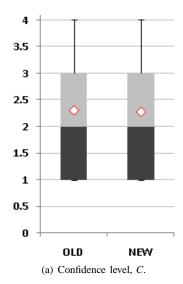
The search results from a single query from the second case study; applications are listed with the assigned confidence levels. A case study participant generated the query and provided the relevancy rankings when evaluating Exemplar_{OLD}. Applications with a confidence level zero were not able to be accessed by the participant, and are discarded during our analysis. We ran the same query on Exemplar_{NEW}. The confidence levels for the results of Exemplar_{NEW} are copied from the confidence levels given by the participant who ran Exemplar_{OLD}. NG represents the normalized discounted cumulative gain for the top 6 (all evaluated, zeros discarded) and top 10 (all retrieved, zeros included).

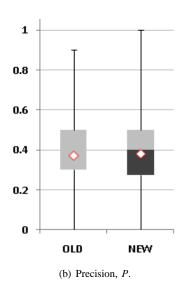
8.4 Participant Comments on Exemplar $_{NEW}$

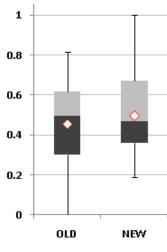
Seventeen of the case study participants answered the same exit survey from Table 3. The responses generally support those which we discuss in Section 6.5: roughly half of the participants reported rarely or never using source code search engines, and of those a majority prefer to use Google. The top reason cited for not using source code search engines was the preceived poor quality results given by those engines. These results, along with those in Section 6.5, are a strong motivation for improvements in source code search engines.

In addition to rebalacing the weights of the ranking components in Exemplar $_{NEW}$, we made the source code of the applications immediately available through the engine. The following are comments provided by participants regarding these changes. We conclude from these comments that (1) users prefer to see source code along with relevant applications, and (2) API calls helped participants determine the relevance of results.

- "Very convenient to be able to open to view source files immediately. Much much more convenient to user."
- "[WOS in Exemplar_{OLD}] got in the way quite a bit"
- "I definitely like viewing code in the browser better"
- "[Exemplar_{NEW}] is really useful since we can know which API we should choose."
- "[API calls] are very useful if the call is relevant, a lot of API calls had nothing to do with the task."
- "[API calls] are very useful for determining initial area of source code which should be examined."







(c) Normalized Discounted Gain, NG.

Fig. 8. Statistical summary of C, P, and NG from the case study evaluating the new version of Exemplar. The y-axis is the value for C, P, or NG from the case study. The x-axis is the version of Exemplar.

Н	Var	Approach	Samples	Min	Max	Median	μ	C	p
H_{13}	С	Exemplar _{NEW} Exemplar _{OLD}	556 556	1 1	4 4	2 2	2.27 2.30	0.05	0.00156
H_{14}	P	Exemplar _{NEW} Exemplar _{OLD}	40 40	0	1.00 0.90	0.40 0.30	0.38 0.37	-0.15	0.23738
H_{15}	NG	Exemplar _{NEW} Exemplar _{OLD}	40 40	0.19 0	1.00 0.82	0.47 0.49	0.50 0.46	-0.15	0.04507

TABLE 9

Results of randomization tests of hypotheses, H, for dependent variable specified in the column Var (C, P, or NG) whose measurements are reported in the following columns. Extremal values, Median, Means, μ , and the pearson correlation coefficient, C, are reported along with the results of the evaluation of the hypotheses, i.e., statistical significance, p.

8.5 Suggestions for Future Work

The participants in the case study had several suggestions for Exemplar, and we have incorporated these into our future work. One participant asked that we filter "trivial" results such as API calls named equal() or toString(). Another suggested that we provide descriptions of API calls directly on the results page. A participant also requested a way to sort and filter the API calls; he was frustrated that some source code files contain "the same type-check method many times."

9 SUPPORTING EXAMPLES

Table 11 shows the results from Exemplar for three separate queries, including the top ten applications and the WOS and RAS scores for each 16. For instance, consider the query connect to an http server. Only one of the top ten results from Exemplar is returned (see Table 11) due to a high WOS score (e.g., because the query matches the high-level description of the project). The remaining nine projects pertain to different problem domains, including internet security testing, programming utilities, and bioinformatics. These nine

16. We generated the results in Table 11 using Exemplar in the same configuration as in the case study, which can be accessed here: http://www.xemplar.org/original.html

applications, however, all use API calls from the Java class java.net.HttpURLConnection¹⁷. Exemplar was able to retrieve these applications only because of the contribution from the RAS score.

Other queries may reflect the high-level concepts in a soft-ware application, rather than low-level details. For example, for the query *text editor*, Exemplar returns six of ten top results without any matching from RAS (see Table 11). While the query does match certain API calls, such as those in the class javax.swing.text.JTextComponent¹⁸, Exemplar finds several text editing programs, which do not use API calls from matching documentation. Locating these applications was possible because of relatively high WOS scores.

We observed instances during the case study where the negative correlation between WOS and RAS improved the final search results. Consider Task 2 from Section 5.5. For this task, one programmer entered the query *find replace string text files* into Exemplar (see Table 11). The first result

^{17.} The documentation for this API class can be found at: http://download.oracle.com/javase/6/docs/api/java/net/HttpURLConnection.html (verified 03/28/2011

^{18.} The documentation for this API class can be found at: http://cupi2.uniandes.edu.co/site/images/recursos/javadoc/j2se/1.5.0/docs/api/javax/swing/text/JTextComponent.html (verified 03/28/2011)

	"connect to http server"			"text editor"			"find replace string text files"		
	Application	WOS	RAS	Application	WOS	RAS	Application	WOS	RAS
1	DataShare	100%	0%	јеНер	52%	89%	RText	91%	0%
2	X4technology	0%	100%	XNap Commons	0%	100%	Nodepublisher	0%	66%
3	jpTools	0%	96%	SWediT	92%	0%	XERP	44%	18%
4	JMS for j2ms	0%	96%	Plugins jext	87%	0%	J	54%	0%
5	MicroEmulator	0%	96%	PalmEd	87%	0%	j-sand	53%	0%
6	ReadSeq bioinfo	0%	95%	PowerSwing	0%	85%	DocSearch	48%	0%
7	httpunit	0%	95%	Graveyard	83%	0%	MMOpenGraph	43%	0%
8	WebCQ	0%	95%	JavaTextEditor	82%	0%	AppletServer	0%	41%
9	WebXSSDetector	0%	95%	Eclipse Edit	81%	0%	MultiJADS	0%	39%
10	Organism System	0%	90%	Comic book edit	65%	15%	GalleryGrabber	0%	39%

TABLE 11

The top ten applications returned by Exemplar for three separate queries, along with the WOS and RAS scores for each. The DCS score was zero in every case. Note: Ties of relevance scores are broken randomly; applications with identical scores may appear in a different order.

was a program called RText, which is a programmer's text editor with find/replace functionality. The second result was Nodepublisher, a content management system for websites. Nodepublisher's high-level description did not match the query and has a WOS score of 0%. The query did match several API call descriptions, including calls inside the class java.text. DictionaryBasedBreakIterator¹⁹ which Nodepublisher uses. Conversely, RText contained no API calls with documentation matching the query, but had a relevant high-level description. Since both applications were rated as highly-relevant by the programmer in the case study, both WOS and RAS aided in finding a relevant result for this query. Specific situations such as this one support our decision to keep WOS in the final version of Exemplar, even with a reduced weight (see Section 7.2.2). Not all applications with high WOS or RAS scores were relevant, however. Despite occurring in the top ten list of applications, both MMOpenGraph and AppletServer were rated with a confidence level of 2 ("mostly irrelevant") by the author of the query.

10 RELATED WORK

Different code mining techniques and tools have been proposed to retrieve relevant software components from different repositories as it is shown in Table 12. CodeFinder iteratively refines code repositories in order to improve the precision of returned software components [16]. Codefinder finds similar code using spreading activation based on the terms that appear in that code. Exemplar is different in that we locate source code based on keywords from API documentation. It is not necessary for Exemplar to find any matching keywords in the source code itself.

Codebroker system uses source code and comments written by programmers to query code repositories to find relevant artifacts [50]. Unlike Exemplar, Codebroker is dependent upon the descriptions of documents and meaningful names of program variables and types, and this dependency often leads to lower precision of returned projects.

19. The documentation for this API class can be found at: http://www.docjar.com/docs/api/java/text/DictionaryBasedBreakIterator.html (verified 03/28/2011)

Even though it returns code snippets rather than applications, Mica is similar to Exemplar since it uses help pages to find relevant API calls to guide code search [45]. However, Mica uses help documentation to refine the results of the search while Exemplar uses help pages as an integral instrument in order to expand the range of the query.

SSI examines the API calls made in source code in order to determine the similarity of that code [5]. SSI indexes each source code element based on the identifier names

Approach	Granu	larity	Corpora	Query
	Search	Input		Expansion
CodeFinder [16]	M	C	D	Yes
CodeBroker [51]	M	С	D	Yes
Mica [45]	F	C	C	Yes
Prospector [29]	F	A	C	Yes
Hipikat [9]	A	С	D,C	Yes
xSnippet [39]	F	A	D	Yes
Strathcona [19][20]	F	С	C	Yes
AMC [17]	F	С	C	No
Google Code	F,M,A	C,A	D,C	No
Sourceforge	A	С	D	No
SPARS-J [22][23]	M	С	C	No
Sourcerer [27]	F,M,A	С	C	No
Sourcerer API Search [4]	F	C,A	C	No
CodeGenie [26]	F,M	Т	C	No
SpotWeb [47]	M	С	C	Yes
ParseWeb [48]	F	A	C	Yes
S^6 [36]	F	C,A,T	C	Manual
Krugle	F,M,A	C,A	D,C	No
Koders	F,M,A	C,A	D,C	No
SNIFF [8]	F,M	C,A	D,C	Yes
Blueprint [7]	F	C,A	С	No
Exemplar [15]	F,M,A	C,A	D,C	No

TABLE 12

Comparison of Exemplar with other related approaches.

Column Granularity specifies how search results are returned by each approach (Fragment of code, Module, or Application), and how users specify queries (Concept, API call, or Test case). The column Corpora specifies the scope of search, i.e., Code or Documents, followed by the column Query Expansion that specifies if an approach uses this technique to improve the precision of search queries.

and comments in that code. Then SSI adds terms to the index of a source element. The new terms come from other source code elements which use the same set of API calls. Additionally, SSI seeds the index with keywords from API call documentation. On the other hand, Exemplar matches query keywords directly to API documentation, and then calculates RAS, which is a ranking based on which projects uuse the API calls that the matching documentation describes. The fundamental difference between Exemplar and SSI is that Exemplar bases its ranking on how many relevant API calls appear in the source code (RAS, Section 3.3), unlike SSI, which ranks source code based on the keyword occurrences in the source code. Also, Exemplar has been evaluated with a user-study of professional programmers.

SNIFF extends the idea of using documentation for API calls for source code search [14][45] in several ways [8]. After retrieving code fragments, SNIFF then performs intersection of types in these code chunks to retain the most relevant and common part of the code chunks. SNIFF also ranks these pruned chunks using the frequency of their occurrence in the indexed code base. In contrast to SNIFF [8], MICA [45], and our original MSR idea [14], we evaluated Exemplar using a largescale case study with 39 programmers to obtain statistically significant results, we followed a standard IR methodology for comparing search engines, and we return fully executable applications. Exemplar's internals differ substantially from previous attempts to use API calls for searching, including SNIFF: our search results contain multiple levels of granularity, we conduct a thorough comparison with the state of art search engine using a large body of Java application code, and we are not tied to a specific IDE.

Prospector is a tool that synthesizes fragments of code in response to user queries that contain input types and desired output types [29]. Prospector is an effective tool to assist programmers in writing complicated code, however, it does not provide support for a full-fledged code search engine.

Keyword programming is a technique which translates a few user-provided keywords into a valid source code statement [28]. Keyword programming matches the keywords to API calls and the parameters of those calls. Then, it links those parameters to variables or other functions also mentioned in the keywords. Exemplar is similar to keyword programming in that Exemplar matches user queries to API calls, and can recommend usage of those calls. Unlike keyword programming, Exemplar show examples of previous usage of those APIs, and does not attempt to integrate those calls into the user's own source code.

The Hipikat tool recommends relevant development artifacts (i.e., source revisions associated with a past change task) from a project's history to a developer [9]. Unlike Exemplar, Hipikat is a programming task-oriented tool that does not recommend applications whose functionalities match highlevel requirements.

Strathcona is a tool that heuristically matches the structure of the code under development to the example code [19][18]. Strathcona is beneficial when assisting programmers while working with existing code, however, its utility is not ap-

plicable when searching for relevant projects given a query containing high-level concepts with no source code.

There are techniques that navigate the dependency structure of software. Robillard proposed an algorithm for calculating program elements of likely interest to a developer [37][38]. FRAN is a technique which helps programmers to locate functions similar to given functions [41]. Finally, XSnippet is a context-sensitive tool that allows developers to query a sample repository for code snippets that are relevant to the programming task at hand [39]. Exemplar is similar to these algorithms in that it uses relations between API calls in the retrieved projects to compute the level of interest (ranking) of the project. Unlike these approaches, Exemplar requires only a natural language query describing a programming task. We found in this paper that considering the dataflow among API calls does not improve the relevancy of results in our case.

Existing work on ranking mechanisms for retrieving source code are centered on locating components of source code that match other components. Quality of match (QOM) ranking measures the overall goodness of match between two given components [46], which is different from Exemplar which retrieves applications based on high-level concepts that users specify in queries. *Component rank model (CRM)* is based on analyzing actual usage relations of the components and propagating the significance through the usage relations [22][23]. Yokomori et al. used CRM to measure the impact of changes to frameworks and APIs [52]. Unlike CRM, Exemplar's ranking mechanism is based on a combination of the usage of API calls and relations between those API calls that implement high-level concepts in queries.

 S^6 is a code search engine that uses a set of user-guided program transformations to map high-level queries into a subset of relevant code fragments [36], not complete applications. Like Exemplar, S^6 returns source code, however, it requires additional low-level details from the user, such as data types of test cases.

11 Conclusions

We created Exemplar, a search engine for highly relevant software projects. Exemplar searches among over 8,000 Java applications by looking at the API calls used in those applications. In evaluating our work, we showed that Exemplar outperformed SourceForge in a case study with 39 professional programmers. These results suggest that the performance of software search engines can be improved if those engines consider the API calls that the software uses. Also, we modified Exemplar to increase the weight of RAS, and performed a second case study evaluating the effects of this increase. We found that not only does including API call information increase the relevance of the results, but it also improves the ordering of the results. In other words, Exemplar places the relevant applications at the top of list of results.

ACKNOWLEDGMENTS

We thank the anonymous TSE and ICSE 2010 reviewers for their comments and suggestions that helped us to greatly improve the quality of this submission. We are grateful to Dr. Kishore Swaminathan, the Chief Scientist and Director of Research for his invaluable support. We also thank Malcom Gethers from W&M for assisting in computation of the statistical tests, Bogdan Dit from W&M for helpful suggestions in editing this paper, and Himanshu Sharma from UIC for his work on the updated interface for Exemplar. This work is supported by NSF CCF-0916139, CCF-0916260, and Accenture Technology Labs. Any opinions, findings and conclusions expressed herein are the authors' and do not necessarily reflect those of the sponsors.

REFERENCES

- [1] Azzah Al-Maskari, Mark Sanderson, and Paul Clough. The relationship between ir effectiveness measures and user satisfaction. In *Proceedings of the 30th annual international ACM SIGIR conference on Research and development in information retrieval*, SIGIR '07, pages 773–774, New York, NY, USA, 2007. ACM.
- [2] Nicolas Anquetil and Timothy C. Lethbridge. Assessing the relevance of identifier names in a legacy software system. In CASCON, page 4, 1998
- [3] Sushil Bajracharya and Cristina Lopes. Analyzing and mining an internet-scale code search engine usage log. *Journal of Empirical Software Engineering (Special Issue MSR-2009)*, 2009.
- [4] Sushil Bajracharya, Joel Ossher, and Cristina Lopes. Searching api usage examples in code repositories with sourcerer api search. In Proceedings of 2010 ICSE Workshop on Search-driven Development: Users, Infrastructure, Tools and Evaluation, SUITE '10, pages 5–8, New York, NY, USA, 2010. ACM.
- [5] Sushil K. Bajracharya, Joel Ossher, and Cristina V. Lopes. Leveraging usage similarity for effective retrieval of examples in code repositories. In *Foundations of software engineering*, FSE '10, pages 157–166, New York, NY, USA, 2010. ACM.
- [6] Ted J. Biggerstaff, Bharat G. Mitbander, and Dallas E. Webster. Program understanding and the concept assignment problem. *Commun. ACM*, 37(5):72–82, 1994.
- [7] Joel Brandt, Mira Dontcheva, Marcos Weskamp, and Scott R. Klemmer. Example-centric programming: integrating web search into the development environment. In *Proceedings of the 28th international conference* on Human factors in computing systems, CHI '10, pages 513–522, New York, NY, USA, 2010. ACM.
- [8] Shaunak Chatterjee, Sudeep Juvekar, and Koushik Sen. Sniff: A search engine for java using free-form queries. In FASE, pages 385–400, 2009.
- [9] Davor Cubranic, Gail C. Murphy, Janice Singer, and Kellogg S. Booth. Hipikat: A project memory for software development. *IEEE Trans. Software Eng.*, 31(6):446–465, 2005.
- [10] Uri Dekel and James D. Herbsleb. Improving api documentation usability with knowledge pushing. In *ICSE*, pages 320–330, 2009.
- [11] George W. Furnas, Thomas K. Landauer, Louis M. Gomez, and Susan T. Dumais. The vocabulary problem in human-system communication. Commun. ACM, 30(11):964–971, 1987.
- [12] Mark Gabel and Zhendong Su. A study of the uniqueness of source code. In *Foundations of software engineering*, FSE '10, pages 147–156, New York, NY, USA, 2010. ACM.
- [13] Laura A. Granka, Thorsten Joachims, and Geri Gay. Eye-tracking analysis of user behavior in www search. In *Proceedings of the* 27th annual international ACM SIGIR conference on Research and development in information retrieval, SIGIR '04, pages 478–479, New York, NY, USA, 2004. ACM.
- [14] Mark Grechanik, Kevin M. Conroy, and Katharina Probst. Finding relevant applications for prototyping. In MSR, page 12, 2007.
- [15] Mark Grechanik, Chen Fu, Qing Xie, Collin McMillan, Denys Poshyvanyk, and Chad M. Cumby. A search engine for finding highly relevant applications. In *ICSE* (1), pages 475–484, 2010.
- [16] Scott Henninger. Supporting the construction and evolution of component repositories. In ICSE, pages 279–288, 1996.
- [17] Rosco Hill and Joe Rideout. Automatic method completion. In ASE, pages 228–235, 2004.
- [18] Reid Holmes and Gail C. Murphy. Using structural context to recommend source code examples. In *ICSE*, pages 117–125, 2005.
- [19] Reid Holmes, Robert J. Walker, and Gail C. Murphy. Strathcona example recommendation tool. In ESEC/FSE, pages 237–240, 2005.

- [20] Reid Holmes, Robert J. Walker, and Gail C. Murphy. Approximate structural context matching: An approach to recommend relevant examples. IEEE Trans. Softw. Eng., 32:952–970, December 2006.
- [21] James Howison and Kevin Crowston. The perils and pitfalls of mining Sourceforge. In MSR, 2004.
- [22] Katsuro Inoue, Reishi Yokomori, Hikaru Fujiwara, Tetsuo Yamamoto, Makoto Matsushita, and Shinji Kusumoto. Component rank: Relative significance rank for software component search. In *ICSE*, pages 14–24, 2003.
- [23] Katsuro Inoue, Reishi Yokomori, Tetsuo Yamamoto, Makoto Matsushita, and Shinji Kusumoto. Ranking significance of software components based on use relations. *IEEE Trans. Softw. Eng.*, 31(3):213–225, 2005.
- [24] I.T. Jolliffe. Principal Component Analysis. Springer Verlag, 1986.
- [25] Charles W. Krueger. Software reuse. ACM Comput. Surv., 24(2):131– 183, 1992.
- [26] Otávio Augusto Lazzarini Lemos, Sushil Bajracharya, Joel Ossher, Paulo Cesar Masiero, and Cristina Lopes. Applying test-driven code search to the reuse of auxiliary functionality. In symposium on Applied Computing, SAC'09, pages 476–482, New York, NY, USA, 2009. ACM.
- [27] Erik Linstead, Sushil Bajracharya, Trung Ngo, Paul Rigor, Cristina Lopes, and Pierre Baldi. Sourcerer: mining and searching internet-scale software repositories. *Data Mining and Knowledge Discovery*, 18:300– 336, 2009. 10.1007/s10618-008-0118-x.
- [28] Greg Little and Robert C. Miller. Keyword programming in java. In Proceedings of the twenty-second IEEE/ACM international conference on Automated software engineering, ASE '07, pages 84–93, New York, NY, USA, 2007. ACM.
- [29] David Mandelin, Lin Xu, Rastislav Bodík, and Doug Kimelman. Jungloid mining: helping to navigate the API jungle. In PLDI, pages 48–61, 2005
- [30] Christopher D. Manning, Prabhakar Raghavan, and Hinrich Schtze. Introduction to Information Retrieval. Cambridge University Press, New York, NY, USA, 2008.
- [31] Steven S. Muchnick. Advanced compiler design and implementation. Morgan Kaufmann Publishers Inc., San Francisco, CA, USA, 1997.
- [32] Gail C. Murphy, David Notkin, and Kevin J. Sullivan. Software reflexion models: Bridging the gap between source and high-level models. In FSE, pages 18–28, 1995.
- [33] Gail C. Murphy, David Notkin, and Kevin J. Sullivan. Software reflexion models: Bridging the gap between design and implementation. *IEEE Trans. Softw. Eng.*, 27:364–380, April 2001.
- [34] D. Poshyvanyk, Y.-G. Gueheneuc, A. Marcus, G. Antoniol, and V. Rajlich. Feature location using probabilistic ranking of methods based on execution scenarios and information retrieval. *Software Engineering*, *IEEE Transactions on*, 33(6):420 –432, jun. 2007.
- [35] Denys Poshyvanyk and Mark Grechanik. Creating and evolving software by searching, selecting and synthesizing relevant source code. In *ICSE Companion*, pages 283–286, 2009.
- [36] Steven P. Reiss. Semantics-based code search. In ICSE, pages 243–253, 2009.
- [37] Martin P. Robillard. Automatic generation of suggestions for program investigation. In ESEC/FSE, pages 11–20, 2005.
- [38] Martin P. Robillard. Topology analysis of software dependencies. ACM Trans. Softw. Eng. Methodol., 17(4):1–36, 2008.
- [39] Naiyana Sahavechaphan and Kajal T. Claypool. XSnippet: mining for sample code. In OOPSLA, pages 413–430, 2006.
- [40] Gerard Salton. Automatic text processing: the transformation, analysis, and retrieval of information by computer. Addison-Wesley, Boston, USA, 1989.
- [41] Zachary M. Saul, Vladimir Filkov, Premkumar Devanbu, and Christian Bird. Recommending random walks. In *Proceedings of the the 6th joint meeting of the European software engineering conference and the ACM SIGSOFT symposium on The foundations of software engineering*, ESEC-FSE '07, pages 15–24, New York, NY, USA, 2007. ACM.
- [42] Susan Elliott Sim, Medha Umarji, Sukanya Ratanotayanon, and Cristina V Lopes. How well do internet code search engines support open source reuse strategies? *TOSEM*, 2009.
- [43] R. Mark Sirkin. Statistics for the Social Sciences. Sage Publications, third edition, August 2005.
- [44] Mark D. Smucker, James Allan, and Ben Carterette. A comparison of statistical significance tests for information retrieval evaluation. In Proceedings of the sixteenth ACM conference on Conference on information and knowledge management, CIKM '07, pages 623–632, New York, NY, USA, 2007. ACM.
- [45] Jeffrey Stylos and Brad A. Myers. A web-search tool for finding API components and examples. In *IEEE Symposium on VL and HCC*, pages 195–202, 2006.

- [46] Naiyana Tansalarak and Kajal T. Claypool. Finding a needle in the haystack: A technique for ranking matches between components. In CBSE, pages 171–186, 2005.
- [47] S. Thummalapenta and Tao Xie. Spotweb: Detecting framework hotspots and coldspots via mining open source code on the web. In ASE '08, pages 327–336, Washington, DC, USA, 2008. IEEE Computer Society.
- [48] Suresh Thummalapenta and Tao Xie. Parseweb: a programmer assistant for reusing open source code on the web. In ASE '07, pages 204–213, New York, NY, USA, 2007. ACM.
- [49] Ian H. Witten, Alistair Moffat, and Timothy C. Bell. Managing Gigabytes: Compressing and Indexing Documents and Images, Second Edition. Morgan Kaufmann, 1999.
- [50] Yunwen Ye and Gerhard Fischer. Supporting reuse by delivering taskrelevant and personalized information. In ICSE, pages 513–523, 2002.
- [51] Yunwen Ye and Gerhard Fischer. Reuse-conducive development environments. Automated Software Engg., 12:199–235, April 2005.
- [52] Reishi Yokomori, Harvey Siy, Masami Noro, and Katsuro Inoue. Assessing the impact of framework changes using component ranking. Software Maintenance, IEEE International Conference on, 0:189–198, 2009.



Denys Poshyvanyk Denys Poshyvanyk is an Assistant Professor at the College of William and Mary in Virginia. He received his Ph.D. degree in Computer Science from Wayne State University in 2008. He also obtained his M.S. and M.A. degrees in Computer Science from the National University of Kyiv-Mohyla Academy, Ukraine and Wayne State University in 2003 and 2006, respectively. Since 2010, he has been serving on the steering committee of the International Conference on Program Comprehension (ICPC). He

serves as a program co-chair for the 18th and 19th International Working Conference on Reverse Engineering (WCRE 2011 and WCRE 2012). He will also serve as a program co-chair for the 21st International Conference on Program Comprehension (ICPC 2013). His research interests are in software engineering, software maintenance and evolution, program comprehension, reverse engineering, software repository mining, source code analysis, and metrics. He is member of the IEEE and ACM.



Collin McMillan Collin McMillan is a Ph.D. Candidate in Computer Science at the College of William & Mary, advised by Denys Poshyvanyk. He received his M.S. in Computer Science from the College of William & Mary in 2009. Collin is a recipient of the NASA Virginia Space Grant Consortium Graduate Research Fellowship. His research interests are in software engineering, software maintenance and evolution, software repository mining, and source code analysis and metrics. He is a member of ACM and IEEE.



Chen Fu Dr. Chen Fu is a Researcher at Accenture Technology Labs. His research interests is in Program Analysis and Software Engineering. His recent research focuses on using program analysis techniques to improve software development and testing. The goal is to reduce manual efforts and also human error by increasing automation in these activates. He received Ph.D in Computer Science in 2008 at Rutgers University, under the guidance of Prof. Barbara G. Ryder. His dissertation focused on Exception

Analysis and Robustness Testing of OO Programs.



Mark Grechanik Mark Grechanik is a Researcher with the Accenture Technology Labs and an Adjunct Professor at the departments of Computer Science of several universities including the University of Illinois at Chicago and the Northwestern University. He earned his Ph.D. in Computer Science from the department of Computer Sciences of the University of Texas at Austin. In parallel with his academic activities, Mark worked for over 20 years as a software consultant for startups and Fortune 500 com-

panies. Mark is a recipient of best paper awards from competitive conferences, NSF grants, and patents.

Mark's research focuses on increasing programmers' productivity by automating various activities at different stages of the development lifecycle. In his research, Mark utilizes various techniques from software engineering, language design, program analysis, and machine learning to address specific issues that affect programmers when they design, debug, and test software. Mark's research is funded by NSF grants and industry partners who sponsor Mark's research by investing into his ideas and providing platforms and applications to empirically validate his research prototypes.



Qing Xie Qing Xie is a Researcher at the Accenture Technology Labs. She received her BS in Computer Science in 1996 from the South China University of Technology, her MS and PhD in Computer Science in 2002 and 2006 respectively from the University of Maryland, College Park. She is a recipient of best paper awards from the International Conference of Software Testing, Verification and validation (ICST'09) and International Symposium on Software Reliability and Engineering (ISSRE'10). Her research in-

terests include program testing, software engineering, software maintenance, and empirical studies. She is a member of the ACM Sigsoft and the IEEE Computer Society and has served on program committees of several international conferences and as the reviewers of reputable journals.